Notice: This document is an excerpt translation of the original Japanese document and is only for reference purposes. In the event of any discrepancy between this translated document and the original Japanese document, the latter shall prevail.



## FY 2021 Consolidated Financial Results

June 2, 2022

Stock code: 4022

## **Contents**

- 1. Business overview
- 2. FY 2021 Financial Results and Forecast for FY2022
- 3. Medium-Term Management Plan Progress Update

## 1. Business overview

### **Business overview**

#### **Company Profile**

Company Name Rasa industries, Ltd.

Head Office 1-18-13, Soto-Kanda, Chiyoda-ku, Tokyo 101-0021, Japan

Founded May 1,1913
Established June 26,1918

Employees 600 (consolidated) <As of March 31,2022>

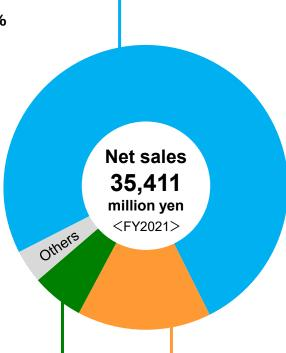
#### Chemicals 27,585million yen /77.9%

Phosphorus productsPhosphoric acidPhosphate etc

- Flocculant products
- Other products

- High-purity inorganic materials for compound semiconductors
   (Gallium, Indium, Red phosphorus, Boron trioxide, etc)
- Radioactive iodine adsorbents

Electronic Materials 1,997million yen / 5.6%



KOR Associate
Osaka Factory
ROC Subsidiary

<Phosphoric acid Factory>

- Construction machinery
   (Jaw crusher, Screen,
   Powder equipment)
- Civil engineering machinery
   Pipe jacking machine ( for water supply and sewerage)

Machinery 4,766million yen/13.5%

# 2. FY 2021 Financial Results and Forecast for FY2022

## **FY2021 Financial Summary**

■ Net sales: Increased by 22.2% Year-on-Year

Operating profit: Increased by 30.7% Year-on-Year. Record high profit.

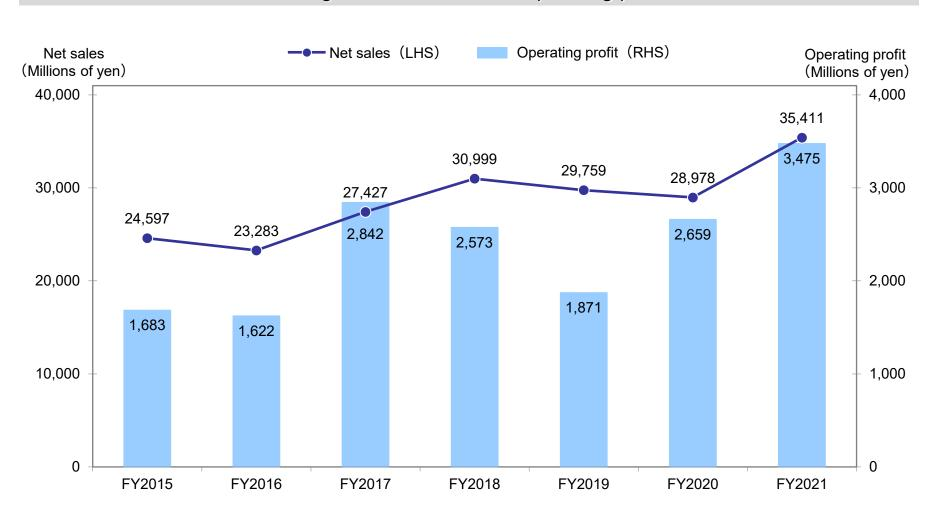
(Millions of yen)

	FY 2020	FY 2021	Change	Change Rate
Net sales	28,978	35,411	6,433	22.2%
Operating profit	2,659	3,475	816	30.7%
Ordinary profit	2,649	3,562	913	34.4%
Profit attributable to owners of parent	2,004	2,538	534	26.7%
Annual dividends per s h a r e	45.00yen	70.00yen	25.00yen	55.6%
(Depreciation)	1,487	1,525	38	2.6%
(Devaluation of inventory)	269	(33)	(302)	_

Forecast (2021.8.13)	Change
31,500	3,911
2,700	775
2,700	862
2,100	438
50.00yen	20.00yen

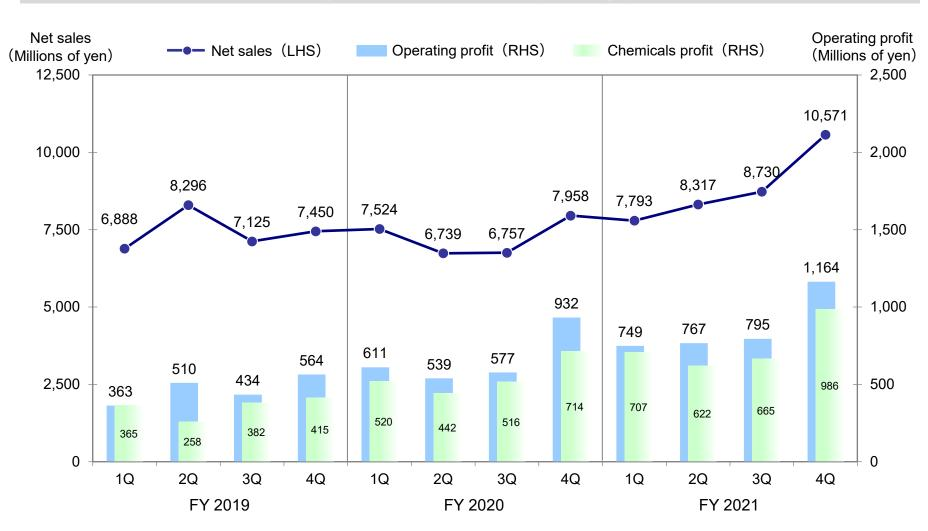
## **Changes in Fiscal Year Performance**

#### Changes in Net sales and Operating profit



## **Changes in Quarterly Performance**





## **FY2021 Business Segment Overview (Net sales)**

#### Changes in Net sales

(Millions of yen)



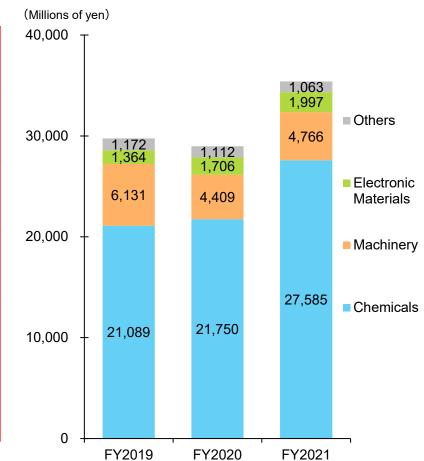
35,411

6,433

22.2%

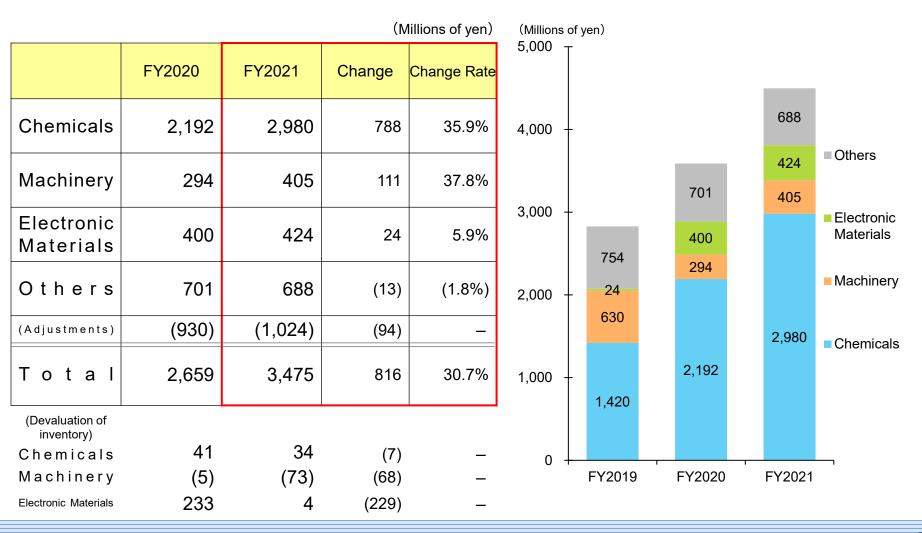
28,978

Total



### **FY2021 Business Segment Overview (Operating profit)**

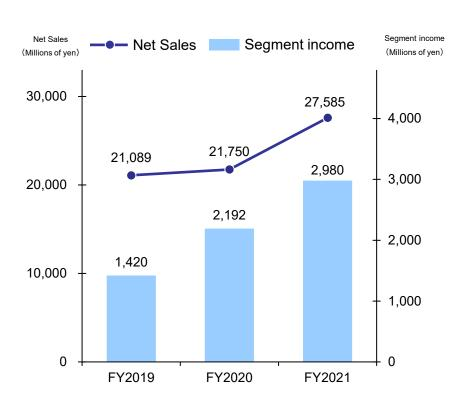
#### Changes in Operating profit

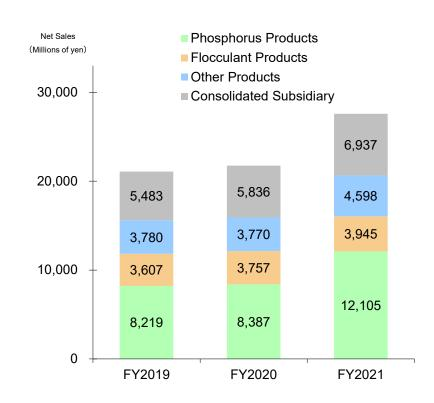


## **Chemicals**

Changes in Net sales and Segment income

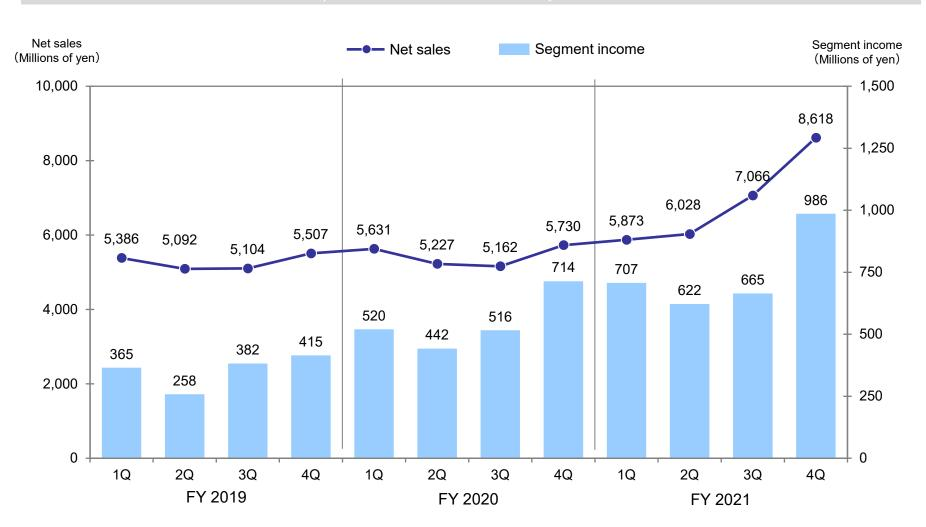
#### Changes in Net sales by Product





# Chemicals (Quarterly)

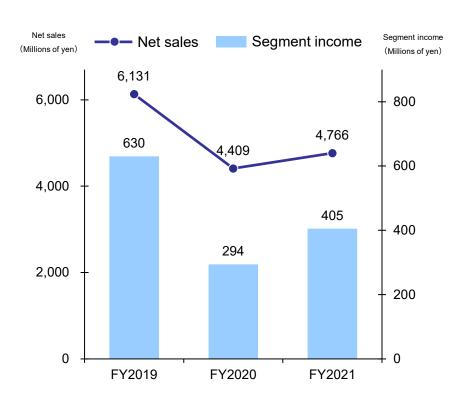
#### Changes in Net sales and Segment income

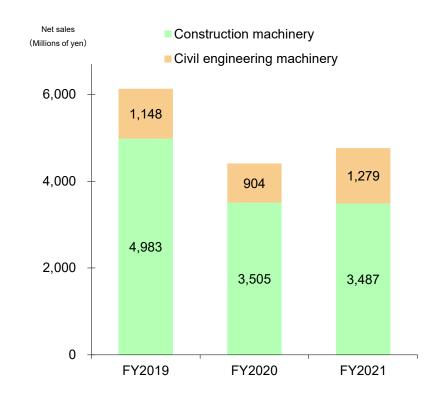


## **Machinery**

Changes in Net sales and Segment income

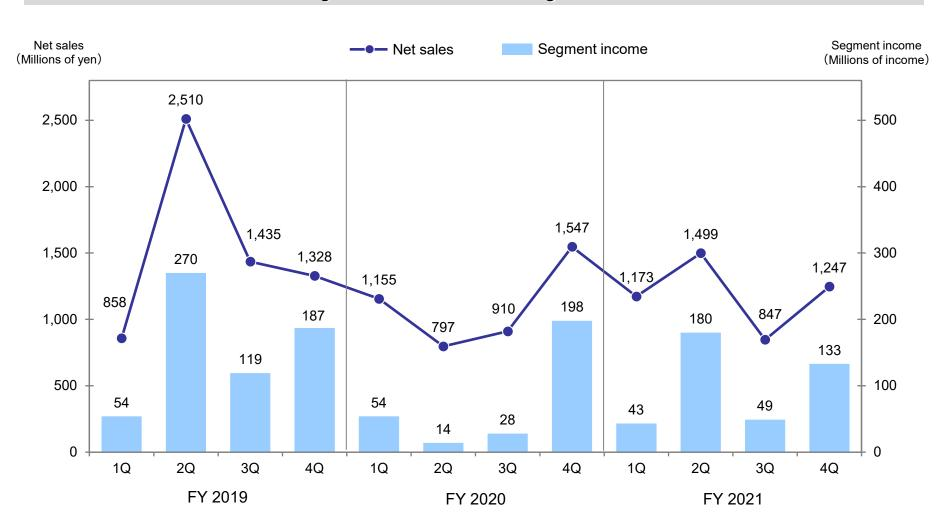
#### Changes in Net sales by Product





# **Machinery (Quarterly)**

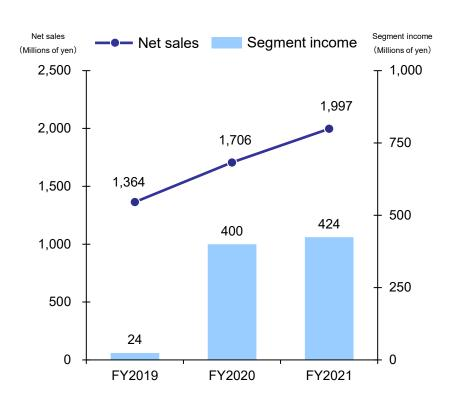
#### Changes in Net sales and Segment income

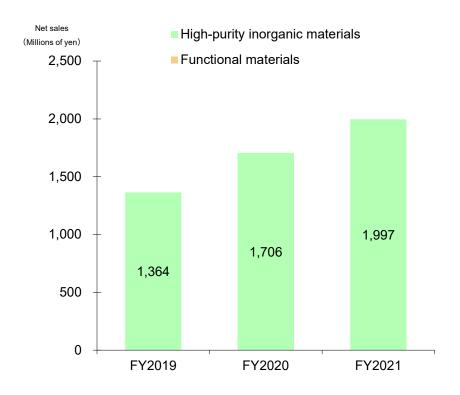


## **Electronic Materials**

Changes in Net sales and Segment income

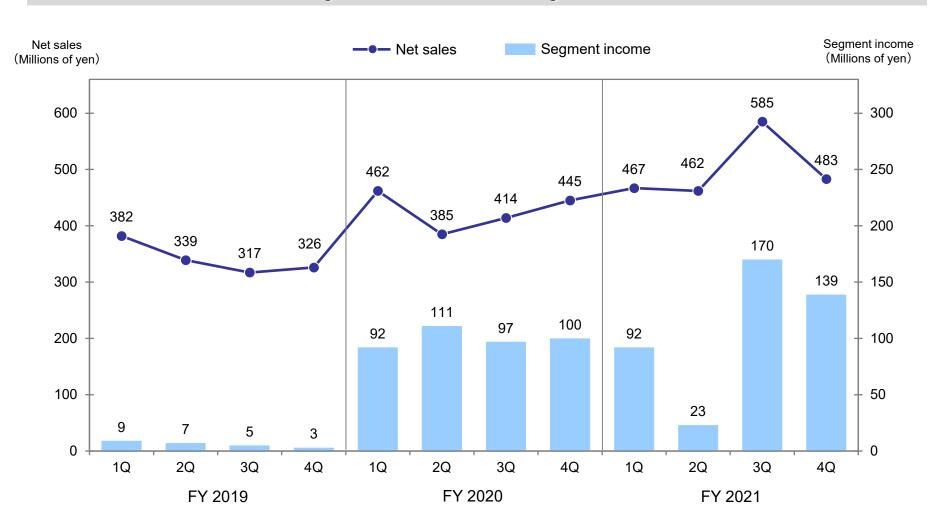
#### Changes in Net sales by Product





## **Electronic Materials (Quarterly)**

#### Changes in Net sales and Segment income



## **Consolidated statements of income**

(Millions of yen)

				<b>,</b> ,
	FY 2020	FY 2021	Change	Change Rate
Net sales	28,978	35,411	6,433	22.2%
Cost of sales	22,049	27,362	5,313	24.1%
Selling, general and administrative expenses	4,269	4,573	304	7.1%
Operating profit	2,659	3,475	816	30.7%
Non-operating income	377	490	113	30.0%
Non-operating expenses	387	403	16	4.1%
Ordinary profit	2,649	3,562	913	34.4%
Extraordinary income	71	116	45	63.4%
Extraordinary losses	58	159	101	174.1%
Profit before income taxes	2,662	3,519	857	32.2%
Profit attributable to owners of parent	2,004	2,538	534	26.7%
(Depreciation)	1,487	1,525	38	2.6%

## **Consolidated balance sheets**

(Millions of yen)

	As of March 31, 2021	As of March 31, 2022	change
Total current assets	16,024	19,584	3,560
Cash and deposits	3,407	3,538	131
Notes and accounts receivable	8,540	10,377	1,837
Inventory ※	3,900	5,337	1,436
Total non-current assets	20,904	22,339	1,435
Property, plant and equipment	17,340	18,566	1,226
Intangible assets	51	47	(4)
Investments and other assets	3,513	3,725	212
Total current liabilities	10,449	12,821	2,372
Notes and accounts payable	3,483	4,264	781
Short-term borrowings	4,708	5,806	1,098
Total non-current liabilities	8,757	8,801	44
Long-term borrowings	5,424	5,337	(87)
Retirement benefit liabilities	2,943	3,066	123
Total net assets	17,721	20,301	2,580
Tangible net worth	17,654	20,206	2,552
Non-controlling interests	67	95	28
Total assets	36,928	41,924	4,996
<equity ratio=""></equity>	47.8%	48.2%	+0.4%

★Inventory = Merchandise and finished goods + Work in process + Raw materials and supplies

## **Consolidated statements of cash flows**

(Millions of yen)

	FY 2020	FY 2021	Change
Net cash provided by operating activities	2,367	1,996	(371)
Profit before income taxes	2,662	3,519	856
Depreciation	1,487	1,525	37
Decrease(increase) in trade receivables	(369)	(1,700)	(1,331)
Decrease(increase) in inventories	(383)	(1,311)	(928)
Increase(decrease) in trade payables	(322)	753	1,075
Income taxes paid	(318)	(763)	(445)
Net cash provided by investing activities	(1,860)	(2,322)	(462)
Purchase of property, plant and equipment	(1,742)	(2,430)	(687)
Net cash provided by financing activities	(1,825)	308	2,133
Net increase(decrease) in borrowings	(1,473)	701	2,174
Net increase(decrease) in cash and cash equivalents	(1,329)	130	1,459
Cash and cash equivalents at end of period	3,407	3,538	131

## Forecast for FY 2022

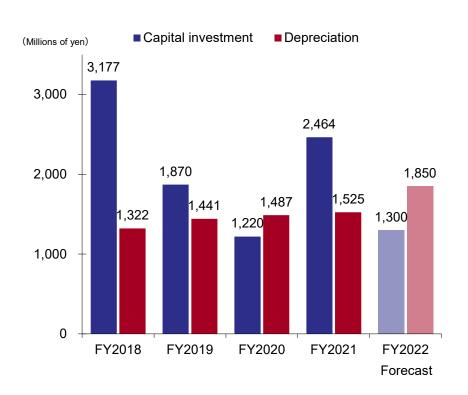
(Millions of yen)

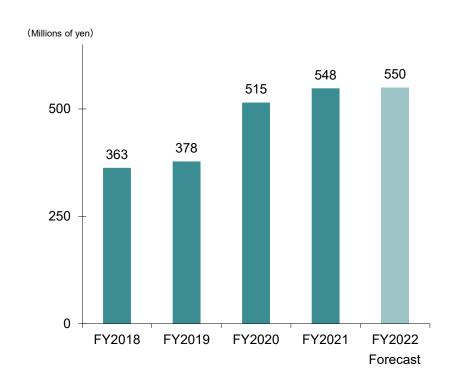
	FY 2021 Actual	FY 2022 Forecast	Change	Change Rate
Net sales	35,411	42,700	7,289	20.6%
Chemicals	27,585	34,000	6,415	23.3%
Machinery	4,766	5,500	734	15.4%
Electronic Materials	1,997	2,100	103	5.2%
Others	1,063	1,100	37	3.5%
Operating profit	3,475	3,600	125	3.6%
Chemicals	2,980	3,100	120	4.0%
Machinery	405	500	95	23.5%
Electronic Materials	424	450	26	6.1%
Others	688	650	(38)	(5.5%)
Adjustments	(1,024)	(1,100)	(76)	7.4%
Ordinary profit	3,562	3,600	38	1.1%
Profit attributable to owners of parent	2,538	2,600	62	2.4%
Annual dividends per share	70.00yen	70.00yen	0	0.0%

### Changes in Capital investment, Depreciation and R&D costs

Capital investment · Depreciation

R&D costs





# 3. Medium-Term Management Plan Progress Update

# Overview of the Medium-Term Management Plan 2023 (FY2021 - FY2023)

## **Medium-Term Management Plan 2023**

~ Pursuing a "business strategy that responds to changes in the next generation and further strengthens our business foundation for the future" ~

### **Objectives**

- Consolidated operating profit of 3.3 billion yen
- 2. Consolidated equity ratio of 55%
- 3. Continuation of paying dividends in line with business performance

# Business strategies

- Strengthen and expand existing business domains
- Strengthen response to global markets
- Explore and nurture new businesses
- Further strengthen our financial position

## Medium-Term Management Plan 2023 Business Strategies

#### [Company-wide Policies]

# Strengthen and expand existing business domain

# Strengthen response to global markets

Explore and nurture new businesses

#### [Measures]

- Solid capturing demand in the areas of 5G, IoT, and Al
- Clarify and implement policies in accordance with the mediumto long-term vision for existing business
- Solidly execute capital investment and investment recovery
- Improve maintenance and preservation of facilities and ability to provide a stable supply
- Agilely respond to decentralization of supply chains
- Strengthen raw material procurement and securing of a stable delivery
- Review our post-COVID-19 overseas sales approach
- Strengthen collaboration between product development and sales
- Expand users and add higher value

#### **Infrastructure Development**

#### **Management System**

- ✓ DX Initiatives
- ✓ Creating flexible and agile organizational structures
- ✓ ESG Initiatives

#### **HR Strategy**

- Nurture diverse talent and strengthen recruiting capabilities
- Relocate and retrain talent in response to innovation

## Medium-Term Management Plan 2023 Numerical Targets 1/2

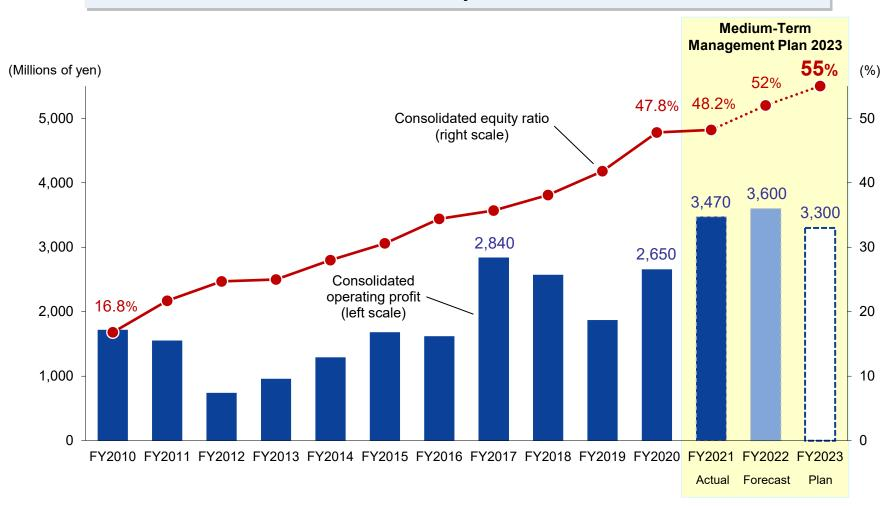
(Millions of yen)

	FY2020	FY2021 Actual	FY2022 Forecast	FY2023 Plan	3 Year Change	Change Rate
Net sales	28,978	35,411	42,700	36,000	7,022	24%
Chemicals	21,750	27,585	34,000	27,000	5,250	24%
Machinery	4,409	4,766	5,500	5,700	1,291	29%
Electronic Materials	1,706	1,997	2,100	2,100	394	23%
Others	1,112	1,063	1,100	1,200	88	8%
Operating profit	2,659	3,475	3,600	3,300	641	24%
Chemicals	2,192	2,980	3,100	2,700	508	23%
Machinery	294	405	500	600	306	104%
Electronic Materials	400	424	450	400	0	0%
Others	701	688	650	700	(1)	(0%)
Adjustments	(930)	(1,024)	(1,100)	(1,100)	(170)	(18%)
Ordinary profit	2,649	3,562	3,600	3,400	751	28%
Profit attributable to owners of parent	2,004	2,538	2,600	2,400	396	20%
Equity ratio	47.8%	48.2%	52.0%	55.0%	7.2%	

- At the time the formulation of the Medium-Term Management Plan (FY2020), the economic forecast was uncertain due to the impact of COVID-19.
- In the first year (FY2021), results exceeded the plan for the final year (FY2023).
- The second year (FY2022) forecast is for an increase in both revenue and profit versus FY2021.
- The final year (FY2023) is expected to be a continuation of the FY2022 forecast, we have not revised the forecast figures at this time because the outlook remains uncertain due to global inflation concerns and soaring resource prices, as well as geopolitical risks such as the situation in Ukraine, but we will review them according to how the situation unfolds.

## Medium-Term Management Plan 2023 Numerical Targets 2/2

# Aiming to improve profitability and further strengthen our financial position



# Medium-Term Management Plan First Year (FY2021) Measures and Summary

- ✓ In the Chemicals business, the Company achieved record profits due to growth in high-purity products for semiconductors both domestically and overseas, as well as solid performance in the Machinery and Electronic Materials businesses.
- ✓ New market development was somewhat stagnant due to overseas travel restrictions stemming from the COVID-19 infection.

#### **Electronic Materials Chemicals Machinery** Stable operation and increased sales of Developing pure inorganic materials for · Capturing renewal demand related to Measures next-generation telecommunications high-purity phosphoric acid for 2011 earthquake reconstruction semiconductors demand Cultivating new markets for pipe jacking Investment in Taiwanese subsidiary Overseas sales of radioactive iodine machines increasing production adsorbent (AqX) Exploring and nurturing new businesses Exploring and nurturing new businesses Exploring and nurturing new businesses Plan horizon Investment to increase production of high-purity phosphoric acid for Domestic market on a recovery trend Capturing increasing demand for highsemiconductors (Taiwan subsidiary purity inorganic materials and improving Capturing demand for plant and increased production capacity by 50%) profitability equipment projects Price correction of products in response to soaring raw material prices Aim for stable operation of facilities to Minor delay increase production of raw materials for COVID-19 has prevented the Developing new demand for high-purity development of overseas markets. inorganic materials capacitors by closely monitoring demand changes Sales development of biomass heat Approaching overseas markets for Development of deodorant products for utilization devices radioactive iodine adsorbent (AgX) various applications

## **Key Measures 1**



<phosphoric acid>

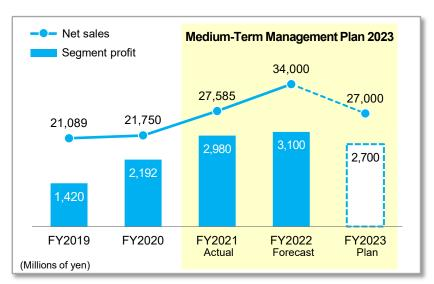


<deodorants>



<Taiwan Subsidiary>





#### ■ Solidly capture demand in the areas of 5G, IoT, and Al

- Stable operation and increased sales of high-purity phosphoric acid for semiconductors
- ✓ Stable operation of facilities for increased production of raw materials for capacitors and additional labor savings

#### Strengthen response to global markets

- ✓ Taiwan Subsidiary: Stable operation of increased production facilities and sales expansion
- ✓ Strengthen cooperation with Korean joint venture

#### Expand users and add higher value

✓ Focus on R&D of deodorants

## **Key Measures 2**



<pipe jacking machine>

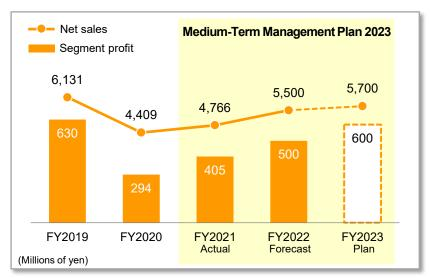


<screen>



<rotor mill>





#### Strengthen and expand existing business domains

- ✓ Capture renewal demand for 2011 earthquake restoration-related projects (temporary storage facilities, decontamination-related projects)
- ✓ Capture demand for plant equipment projects

#### Strengthen response to global markets

 Develop new markets (Southeast Asia) for excavators for sewage systems by strengthening relationships with overseas sales networks

#### **■** Explore and nurture new businesses

✓ Develop sales of biomass heat utilization devices


## **Key Measures 3**



<high purity inorganic materials>

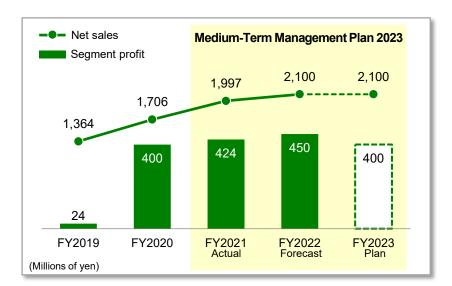


<radioactive iodine adsorbents>



<coating materials >

# Electronic Materials



#### Strengthen and expand existing business domains

- ✓ Develop new demand for high-purity inorganic materials
- ✓ Improve profitability by adjusting sales and production and improving processes

#### Strengthen response to global markets

- ✓ Develop new overseas demand for high-purity inorganic materials
- ✓ Achieve sustained overseas sales of radioactive iodine adsorbent (AgX)

#### **■** Explore and nurture new businesses

- ✓ Explore new businesses through R&D of radioactive iodine adsorbents, etc.
- ✓ Expand application-specific coating materials

## **Basic Strategy by Segment**

## Strengthen and expand existing business domains

## Strengthen response to global markets

## Explore and nurture new businesses

#### **Chemicals**

- ✓ Stable operation and increased sales of high-purity phosphoric acid for semiconductors
- ✓ Stable operation of facilities for increased production of raw materials for capacitors and additional labor savings
- ✓ Taiwan Subsidiary Respond to increased demand (invest in increased production)
- ✓ Strengthen cooperation with Korean joint venture

✓ Focus on R&D of deodorants

#### **Machinery**

- ✓ Capture renewal demand for 2011 earthquake restorationrelated projects (temporary storage facilities, decontamination-related projects)
- ✓ Capture demand for plant equipment projects

- ✓ Develop new markets (Southeast Asia) for pipe jacking machines for sewage systems by strengthening relationships with overseas sales networks
- ✓ Develop new sales of biomass heat utilization devices

## **Electronic Materials**

- ✓ Develop new demand for highpurity inorganic materials
- ✓ Improve profitability by adjusting sales and production and improving processes
- ✓ Develop new overseas demand for high-purity inorganic materials
- ✓ Achieve sustained overseas sales of radioactive iodine adsorbent (AgX)
- ✓ Explore new businesses through R&D of radioactive iodine adsorbents, etc.
- ✓ Expand application-specific coating materials

### **ESG** Initiatives

#### Aiming for sustainable and stable growth through ESG initiatives

[Key ESG Issues]

[The Group's Initiatives]

#### • Recycling of etching solution for printed circuit boards (Chemicals) **Recycle Business** • Sales of recycling plant equipment (Machinery) (Cyclical use / recycling of Recycling of gallium and indium (Electronic Materials) resources) • Regenerated catalysts for oil refineries (other) · Sales of polymer coagulants for water supply and sewage systems and **Water Environment** factory drainage (Chemicals) Conservation (Environment) · Sales of pipe jacking machines for building water supply and sewage **Business** systems (Machinery) Ε • Sales of plant equipment related to flood countermeasures (Machinery) · Management of decommissioned mines (processing of antidrainage water at decommissioned mines in Iwate and Miyazaki prefectures, management of loading docks, etc.) • Sales of biomass heat utilization related devices (Machinery) **Environmental Impact** • Sales of equipment for 2011 earthquake-related debris processing plants and **Reduction Business** temporary storage plants (Machinery) · Sales of radioactive iodine adsorbent for use in the event of a serious accident at a nuclear power plant (Electronic Materials) • R&D of materials for rechargeable batteries (Electronic Materials) (Social) **Quality Management** Securing the quality and safety of chemicals and products • Improving security disaster prevention and occupational health and safety Safety and Health · Harmonious coexistence with society and local communities **Social Contribution Corporate Governance** Initiatives to enhance the corporate governance structure G • Thorough compliance Compliance

Sustainability
Achieving
sustainable
and stable growth

## **Topics 1 Capacity Investment**

### **Increased Investment in Production Capacity at Taiwanese Subsidiary**

<Completion in FY2021; Production underway during FY2022>

#### **Taiwan Consolidated Subsidiary**

Company name: Rasa Technology Taiwan Ltd.

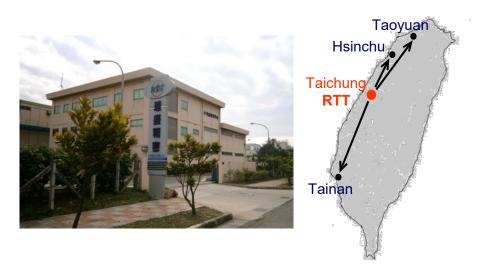
Address: No.1, Weier Road, Wuqi District

Taichung City, Taiwan

Established: December 17, 2003

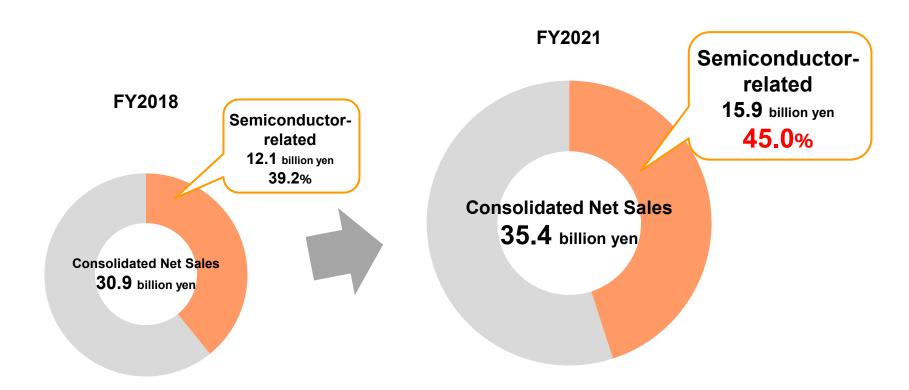
(Millio	ons of yen)					
		Net sale	es 📉	Ordina	ary profit	
					5,344	
			4,475			
	3,604				897	
			690			
	341					
	FY2019		FY2020		FY2021	

Investment Objective	Increase production of high purity phosphoric acid for semiconductors
Investment amount	2.0 billion yen
Investment Effect	Increase production capacity in Taiwan by approx. 50%



## **Topics 2** Expansion in Semiconductors and Electronic Components

## Sales ratio of semiconductor-related(Note) expand to 45.0%



(Note) Semiconductor related sales are total sales of semiconductors and electronic components related products

## Cautionary Statement Concerning this Material

The statements in this material are based on a variety of assumptions, and we ask for your understanding that forward-looking statements regarding future figures and other information are subject to uncertainties.